
B G INTUBATION SALA ADVANCED AIRWAY MANAGEMENT



7=Torence 02- 04th November 2025

2nd [MORNING 0800-1300] NOVEMBER BIG SALAD



The Art of Ventilation - Mastering Mechanical Ventilation

The FlightBridgeED Mechanical Ventilation Master Class Workshop is an award-winning mechanical ventilation course focusing on building a knowledge base through lectures and hands-on case-based learning. This dynamic course was honored in 2017 by EMS World Expo with the 2017 Innovation Award.

OVERVIEW


Mechanical ventilation is one of the most powerful yet complex interventions in critical care, requiring both precision and expertise to ensure optimal patient outcomes. As one of the most confusing and potentially dangerous therapies we administer, mastering ventilator management is essential for providers in transport medicine and the ICU. Join best-selling author and mechanical ventilation expert Eric Bauer for an immersive, hands-on Mechanical Ventilation Master Class Workshop an extension of his award-winning 2017 EMS World Innovation Award course. This in-person experience is designed to provide healthcare professionals with the critical knowledge and practical skills needed to confidently manage ventilated patients in high-acuity settings. This workshop delivers in-depth, real-world training on core ventilation concepts, including respiratory physiology, ventilator terminology, basic and advanced ventilator modes, alarm troubleshooting, and pain/sedation strategies. A special emphasis is placed on the Hamilton T1 ventilator, with interactive case studies, live demonstrations, and application-based learning supported by current research and historical


By the end of this workshop, participants will have the expertise to optimize ventilator management in critical care transport environments, ensuring the highest quality of care for their patients. Don't miss this opportunity to learn from one of the leading voices in mechanical ventilation.

theories.

LEARNING OUTCOME

- · Describe and differentiate basic ventilation modes, including volumeinitiated and pressure-initiated ventilation, and apply them appropriately in clinical practice.
 - · Examine advanced ventilation modes such as PRVC, APRV, NIV, and NIV-ST and evaluate their use in complex patient cases.
- · Explain the two primary ventilator strategies, including the injury and obstructive approaches, and apply them to appropriate clinical situations.
- · Identify the primary ventilator alarms—high pressure, low pressure, and low minute ventilation—and evaluate their causes and implications in patient care.
 - · Discuss pain and sedation management principles in mechanically ventilated patients and apply them in patient scenarios.
 - Integrate critical care transport mechanical ventilation concepts by applying them to case studies and simulations, evaluating patient outcomes and care strategies.







Advanced Pediatric Airway Workshop

Pediatric Airway Management: From Emergency to Advanced

Competence

A high-level training event led by renowned international experts in pediatric airway management, offering a practical and immersive approach. This workshop provides a unique opportunity to develop advanced techniques and enhance critical skills in managing respiratory emergencies in pediatric patients.

Workshop Objectives

- Deepen knowledge of advanced pediatric airway management strategies in critical settings
- Develop hands-on skills through high-fidelity simulation and realistic scenarios
 - Improve clinical decision-makingin patients with difficult airways
 - Apply evidence-based best practices and international guidelines

WORKSHOP STRUCTURE

Advanced Theoretical Sessions

- In-depth review of pediatric airway anatomy and physiology
- Strategies for difficult intubation and emergency oxygenation
- Use of advanced devices: videolaryngoscopes, FONA (Front-of-Neck Access) techniques, apneic oxygenation
- Systematic approach to critically ill pediatric patients, from neonates to older children

Intensive Hands-On Training with Advanced Simulation

- Realistic pediatric respiratory emergencyscenarios using high-fidelity manikins
- Immersive simulations focusing on intubation in extreme conditions, failed ventilation management, and rescue strategies
- Emphasis on team performance and stress management in emergency situations

Hands-on Labs with Expert Instructors

- Performance of advanced airway procedures on state-of-the-art pediatric simulators
- Hands-on training in intubation, ventilation, and surgical airway techniques
 - Personalized feedback from leading international specialists

Limited seats available. Join us for a high-level educational experience, featuring practical, simulation-based learning and expert instruction.



MORNING 1030-1330]

(1) PRE-OXYGENATION AND APNEIC OXYGENATION TECHNIQUES. EXTEND SAFE APNEA TIME. OPENING, BMV, PEEP VALVE, THRIVE, RESPONSE 1030 - 1330 DIFFICULT BMV (2) EXIT STRATEGY: SGD NEW GENERATION SGD + FOB: CONVERTING A SUPRAGLOTTIC AIRWAY TO A TRACHEAL TUBE. ADVANCED INTUBATION THROUGH SGD. 1030 - 1330 PRACTICAL SKILLS TRAINING OF VARIOUS TECHNIQUES TO INTUBATE A SUPRAGLOTTIC AIRWAY - AN ESSENTIAL SKILL FOR TEAMS. (3) HYPERANGULATED & CHANNALED VIDEOLARYNGOSCOPY. 1030-1330 SKILLS BEST PRACTICE AND SKILLS TRAINING. 1030 - 1330 (4) FOI FIBEROPTIC INTUBATION

LUNCH



[AFTERNOON 1430 - 1900]

1430-1500 COMPANY LECTURE

1500-1900	(1) SALAD TECHNIQUE & GI MASSIVE HAEMORRHAGE MANAGEMENT TRAINING [& GASTRIC ULTRASOUND]
1500 - 1900	(2) NECK RESCUE-RECOGNISING AND MANAGING "CAN'T INTUBATE, CAN'T OXYGENATE" & AIRWAY ULTRASOUND
1500 - 1900	(3) AWAKE INTUBATION.
1500-1900	(4)VAFI-VIDEOLARINGOSCOPY ASSISTED FIBEROPTIC INTUBATION

1900 End Course



